

# INSTALLATION INSTRUCTIONS 5" Airtight IC Remodeling Housing

Model: R-F503-R-ICA

## Important:

- · Read all instructions before installing.
- For installation by a qualified electrician.
- System is intended for installation in accordance with National Electric Code, and local regulations. Consult with local inspector to assure compliance.
- To reduce the risk of fire, electrical shock and injuries to persons, turn off power at main switch before installing or modifying the system.
- · Retain instructions for future maintenance reference.
- UL listed.
- ENERGY STAR qualified.
- Five (5) years limited product warranty (ballast is warranted for 2 year by its manufacturer).

#### Overview:

Remodeling housing, IC-Rated for direct contact with insulation. Certified Air Tight per ASTM E283. Trims ordered separately.

#### **Cut Out:**

- 1. Cut a 5 11/16" hole in the existing ceiling.
- 2. Pull ceiling wire through the hole.

# Wiring:

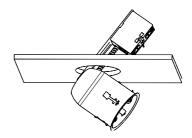
- 1. Junction box is rated for "chain wiring" (one fixture to the next) and is supplied with two trade size knockouts.
- 2. Open a knock out hole.
- 3. Wire connections must be installed in a manner that does no interfere with the strain relief action of the clamp.
- Remove spring latched junction box door and connect wires: White fixture wire to white building wire, black fixture wire to black (hot) building wire, and green ground wire to bare ground wire, with wire nuts supplied.
- 5. Replace junction box door.

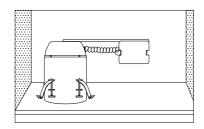
# **Mounting:**

- 6. Pivot the J box end up through the hole, followed by the can.
- 7. Hold the rim snug to the ceiling surface.
- 3. From inside the housing push and pivot the housing clips so they make contact with the top of the ceiling Note: 3/4" maximum ceiling thickness.

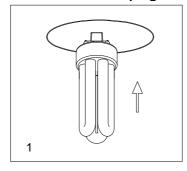
## Trims:

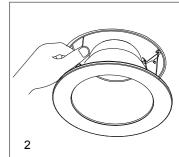
- Attach trims to the housing by scissor springs;
   Compress spring ends and feed into the spring cleats on the side of the housing.
- 2. For closed aperture trims the lamp is installed first, followed by the trim.





**Trim & Lamping** 







### **Lamp Information**

 Compact Fluorescent lamp: CFQ13W/G24q/830, 3000K CFTR13W/GX24q/830, 3000K

2. With 10,000 hours or more rated life

#### **Ballast Information**

Rated Lamp Watts: 13W

Voltage: 120V Input Current: 0.13A

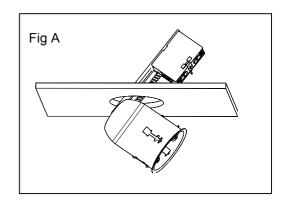
Input Power (ANSI Watts): 15W

Minimum 2 years warranty from the manufacturer of the ballast.

## **Ballast Replacement**

NOTE: Ballast should be replaced by a qualified electrician

- 2. Step 1. Remove trim. From inside the housing pry and pull the housing clips so clips pulled into the housing. Take the housing out from the ceiling. (FIG A)
- 3. Step 2. Remove inner junction box cover by releasing spring clip.
- 4. Step 3. Disconnect ballast from input wiring and lampholder leads (leads are terminated with either wire nuts or push release connectors on ballast).
- 5. Step 4. Remove outer junction box cover with ballast attached by releasing spring clip.
- Step 5. Replace ballast with a Factory Approved, Energy Star qualified ballast.
- 7. Step 6. Reinstall ballast by reversing steps 1 through step 4.



## **5 YEAR LIMITED PRODUCT WARRANTY**

**WARRANTY AND OBLIGATION**: W.A.C. warrants to the first non-dealer purchaser of any of its products that they are to be free from defects in material and workmanship for a period of five (5) years from the date of purchase. If a product is defective, W.A.C.'s obligation is expressly limited to repair or replacement, without charge, at W.A.C.'s factory after prior written return authorization has been granted W.A.C.'s obligation under this warranty shall not extend beyond the distributor's initial purchase price of the product and accordingly any consequential damages or labor costs arising out of a defect are expressly excluded.

This warranty shall not apply to products that have been altered, improperly installed, mishandled or misused. Notice of a defect in writing must be received by W.A.C. within five (5) years from the date of purchase. Excluded from the five (5) year warranty are all light bulbs, which are warranted to perform satisfactorily to the industry standard burning hours rating, but in no event shall such warranty exceed five (5) years from the date an account purchases product that includes light bulbs from W.A.C. Also excluded from the five (5) year warranty are the Fluorescent ballasts, which have a warranty from the manufacturer of the ballast and W.A.C. will not accept any responsibility or liability on the ballasts whatsoever. THERE ARE NO WARRANTIES WHICH EXTEND BEYOND THE DESCRIPTION ON THE FACE HEREOF INCLUDING WARRANTIES OF MERCHANTABILITY AND FITNESS FOR A PARTICULAR PURPOSE. Contact W.A.C. for information regarding the manufacturer's warranties.