
## MT-LED418

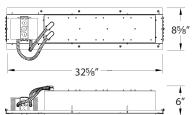
# 4 Light LEDme™ Multiple Spot

# WAC LIGHTING

# Responsible Lighting®



 $23" \times 5\%$ 



#### **PRODUCT DESCRIPTION**

Rectangular four light recessed fixture, available with trim or Invisible Trim™. Invisible Trim™ includes spackle ring to permit a stable finished installation with a drywall ceiling. Housing and trim ordered separately.

#### **FEATURES**

- Trim version has a 1/8" low profile
- Invisible Trim™ is designed to sit flush with the ceiling for a clean, architectural look
- · Spot and Flood beam spreads
- 40° vertical adjustment and 350° horizontal rotation
- · ANSI compliant Warm/Neutral LED module
- 50,000 hour rated life
- 5 year WAC Lighting product warranty

#### **FIXTURE PERFORMANCE**

		Color	Watt		Lumen	S		
Model #	Beam	Temp	IC	Non-IC	IC	Non-IC	Efficacy	CRI
MT-LED418S-27	10°	2700K	44W	70W	2484	3396	56.5 Lm/W	85
MT-LED418F-27	25°	2700K			2556	3480	58.1 Lm/W	
MT-LED418S-WW	10°	20001/	44W	70W	2484	3396	56.5 Lm/W	85
MT-LED418F-WW	25°	3000K			2556	3480	58.1 Lm/W	
MT-LED418S-35	10°	25001/	44W	70W	2644	3616	60.1 Lm/W	80
MT-LED418F-35	25°	3500K			2720	3704	62.0 Lm/W	
MT-LED418S-CW	10°	4500K	44W	70W	3020	4012	69.0 Lm/W	75
MT-LED418F-CW	25°	4500K			3072	4068	69.5 Lm/W	/3

Fixture Type:	
Catalog Number:	
Project:	
Location:	

#### **SPECIFICATIONS**

Construction: Die-cast aluminum heat sink painted black. Trim, housing and junction box are 20 gauge steel. Frame and hanger bars are heavy gauge galvanized steel.

J-Box: Seven knockouts and four Romex® style wiring connectors provided for ease of installation. Rated for branch wiring.

Driver: 120VAC/60Hz input, 44W output, 450mA current. Power factor >0.9. Dimming and thermal protection.

**Light Source:** Utilizes four  $6 \times 3W$  Cree LED module (included with housing).

**Dimming:** Dim to 10% with electronic low voltage (ELV) dimmer.

Mounting: Supplied with hanger bars, adjustable from 15"-241/2" to accommodate various joist construction and grid sizes. Hanger bars include a captive mounting "screw-nail" for ease of installation. Accommodates surface up to 1" thick. 23%" × 6" cutout with trim, 235%" ×  $6\frac{1}{2}$ " cutout for Invisible Trim<sup>™</sup>. See instruction sheet for details on installation using spackle ring.

**Finish:** Abrasion resistant powder coat paint in White (WT).

Rating: IC-Rated: Suitable for direct contact with insulation.

Standards: UL & CUL Listed.

#### TRIM ORDER NUMBER

Trim MT-LED418-WT Invisible Trim™

MT-LED418TL

#### **HOUSING ORDER NUMBER**

Model #	Model # Beam		Color Temp		Rated	Finish		
MT-LED418	S F	10° 25°	27 WW 35 CW	2700K 3000K 3500K 4500K	HS HSNIC	IC Non-IC	wT	White

**FINISH** WT



Model # Color Temp RM-6X3-27 2700K RM-6X3-30 3000K RM-6X3-35 3500K RM-6X3-45 4500K

REPLACEMENT MODULES

MT-LED418 HS WT

Example: MT-LED418S-WWHS-WT

**WAC Lighting** www.waclighting.com Phone (800) 526.2588 • Fax (800) 526.2585

Headquarters/Eastern Distribution Center 44 Harbor Park Drive • Port Washington, NY 11050 Phone (516) 515.5000 • Fax (516) 515.5050

**Western Distribution Center** 1750 Archibald Avenue • Ontario, CA 91760 Phone (800) 526.2588 • Fax (800) 526.2585

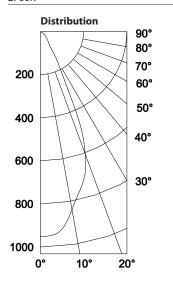
# MT-LED418

### **Photometrics**

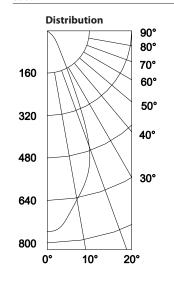
# WAC LIGHTING

Responsible Lighting®

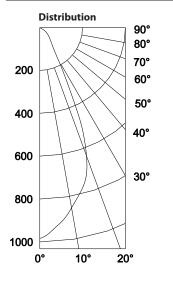
2700K



3000K



3500K



4500K

