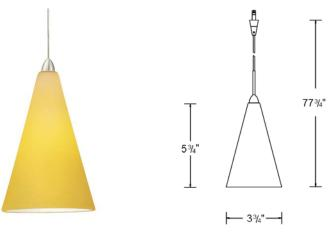


CATALOG NUMBER	TYPE
PROJECT	
TROJECT	

KALEIDOSCOPE COLLECTION

QUICK CONNECT ™ pendants- APRIL



Ordering Matrix		
Model	Glass	Socket Set Finish
QP611	AM-Amber	BN – Brushed Nickel CH – Chrome DB – Dark Bronze

Example (Model-Glass/Socket Set Finish): QP611-AM/CH

Product Details

Description: Complete set includes hand blown glass shade, socket set

and lamp for use with all WAC QUICK CONNECT™ systems. May also be compatible with other manufacturers quick connect systems. Consult WAC for system compatibility

information.

Materials: QP611-AM/CH consists of three parts:

(1) G611-AM Amber art glass Shade (1) QP-601-CH Pendant socket set

(1) JC-50 Halogen Bi-Pin lamp (included)

Socket: Include 6' of braided cable and hang-straight tube.

Shade: Brilliant colors and a distinguished shape result in a classic

element that can be used on a variety of WAC systems.

The glass shade measures as follows: $5\frac{3}{4}$ " H x $3\frac{3}{4}$ " Ø

Wattage: 12v 50w max.

Finish: AM/BN - Amber pendant and Brushed Nickel socket

AM/CH - Amber pendant and Chrome socket AM/DB - Amber pendant and Dark Bronze socket

Listing: UL & CUL Listed.

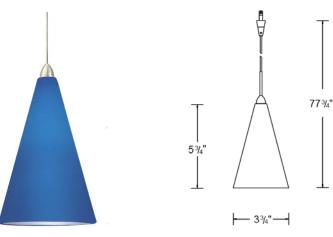
- QP611 requires proper QUICK CONNECT™ adapter to use with WAC's low voltage rail and track systems (DUORAIL™, SOLORAIL™ and Linear track), line voltage track systems, (FLEXRAIL1™ and 120v track) and monopoint and multipoint canopies.
- Complete set should include glass shade (G611), socket set and lamp
- 6' long socket set cable, field cuttable
- Socket set finishes include Brushed Nickel (BN), Chrome (CH)& Dark Bronze (DB)
- 5 year product warranty.



CATALOG NUMBER	TYPE
PROJECT	
PROJECT	

KALEIDOSCOPE COLLECTION

QUICK CONNECT ™ pendants- APRIL



Ordering Matrix	·	
Model	Glass	Socket Set Finish
QP611	BL-Blue	BN – Brushed Nickel CH – Chrome DB – Dark Bronze

Example (Model-Glass/Socket Set Finish): QP611-BL/CH

Product Details

Description: Complete set includes hand blown glass shade, socket set

and lamp for use with all WAC QUICK CONNECT™ systems. May also be compatible with other manufacturers quick connect systems. Consult WAC for system compatibility

information.

Materials: QP611-BL/CH consists of three parts:

(1) G611-BL Blue art glass Shade (1) QP-601-CH Pendant Socket Set

(1) JC-50 Halogen Bi-Pin lamp (included)

Socket: Include 6' of braided cable and hang-straight tube.

Shade: Brilliant colors and a distinguished shape result in a classic

element that can be used on a variety of WAC systems.

The glass shade measures as follows: $5\frac{3}{4}$ " H x $3\frac{3}{4}$ " Ø

Wattage: 12v 50w max.

Finish: BL/BN - Blue pendant and Brushed Nickel socket

BL/CH - Blue pendant and Chrome socket

BL/DB - Blue pendant and Dark Bronze socket

Listing: UL & CUL Listed.

- QP611 requires proper QUICK CONNECT™ adapter to use with WAC's low voltage rail and track systems (DUORAIL™, SOLORAIL™ and Linear track), line voltage track systems, (FLEXRAIL1™ and 120v track) and monopoint and multipoint canopies.
- Complete set should include glass shade (G611), socket set and lamp
- 6' long socket set cable, field cuttable
- Socket set finishes include Brushed Nickel (BN), Chrome (CH)& Dark Bronze (DB)
- 5 year product warranty.



CATALOG NUMBER	TYPE
PROJECT	

KALEIDOSCOPE COLLECTION

QUICK CONNECT ™ pendants- APRIL

773/4"

— 3¾"—



Ordering Matrix		
Model	Glass	Socket Set Finish
QP611	RD-Red	BN – Brushed Nickel CH – Chrome DB – Dark Bronze

Example (Model-Glass/Socket Set Finish): QP611-RD/CH

Product Details

Description: Complete set includes hand blown glass shade, socket set

and lamp for use with all WAC QUICK CONNECT™ systems. May also be compatible with other manufacturers quick connect systems. Consult WAC for system compatibility

information.

Materials: QP611-RD/CH consists of three parts:

(1) G611-RD Red art glass Shade (1) QP-601-CH Pendant Socket Set

(1) JC-50 Halogen Bi-Pin lamp (included)

Socket: Include 6' of braided cable and hang-straight tube.

Shade: Brilliant colors and a distinguished shape result in a classic

element that can be used on a variety of WAC systems.

The glass shade measures as follows: $5\frac{3}{4}$ " H x $3\frac{3}{4}$ " Ø

Wattage: 12v 50w max.

Finish: RD/BN - Red pendant and Brushed Nickel socket

RD/CH - Red pendant and Chrome socket RD/DB - Red pendant and Dark Bronze socket

Listing: UL & CUL Listed.

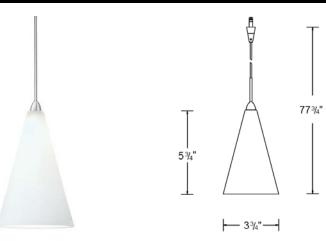
- QP611 requires proper QUICK CONNECT™ adapter to use with WAC's low voltage rail and track systems (DUORAIL™, SOLORAIL™ and Linear track), line voltage track systems, (FLEXRAIL1™ and 120v track) and monopoint and multipoint canopies.
- Complete set should include glass shade (G611), socket set and lamp
- 6' long socket set cable, field cuttable
- Socket set finishes include Brushed Nickel (BN), Chrome (CH)& Dark Bronze (DB)
- 5 year product warranty.



CATALOG NUMBER	TYPE	
PROJECT		

KALEIDOSCOPE COLLECTION

QUICK CONNECT ™ pendants- APRIL



Ordering Matrix		
Model	Glass	Socket Set Finish
QP611	WT-White	BN – Brushed Nickel CH – Chrome DB – Dark Bronze

Example (Model-Glass/Socket Set Finish): QP611-WT/CH

Product Details

Description: Complete set includes hand blown glass shade, socket set

and lamp for use with all WAC QUICK CONNECT™ systems. May also be compatible with other manufacturers quick connect systems. Consult WAC for system compatibility

information.

Materials: QP611-WT/CH consists of three parts:

(1) G611-WT White art glass shade (1) QP-601-CH Pendant socket set

(1) JC-50 Halogen Bi-Pin lamp (included)

Socket: Include 6' of braided cable and hang-straight tube.

Shade: Brilliant colors and a distinguished shape result in a classic

element that can be used on a variety of WAC systems.

The glass shade measures as follows: $5\frac{3}{4}$ " H x $3\frac{3}{4}$ " Ø

Wattage: 12v 50w max.

Finish: WT/BN - White pendant and Brushed Nickel socket

WT/CH - White pendant and Chrome socket WT/DB - White pendant and Dark Bronze socket

Listing: UL & CUL Listed.

- QP611 requires proper QUICK CONNECT™ adapter to use with WAC's low voltage rail and track systems (DUORAIL™, SOLORAIL™ and Linear track), line voltage track systems, (FLEXRAIL1™ and 120v track) and monopoint and multipoint canopies.
- Complete set should include glass shade (G611), socket set and lamp
- 6' long socket set cable, field cuttable
- Socket set finishes include Brushed Nickel (BN), Chrome (CH)& Dark Bronze (DB)
- 5 year product warranty.